


LED STRIPS – LED 2835 – High Efficiency – IP65 – H Serie



Technical details

Product No.	A41H24070Axx	A41H24140Axx	A41H24210Axx
Led Q.ty (LEDs/m)	70	140	210
Led Type	2835	2835	2835
Power (W/M)	4,8	9,6	14,4
Voltage (V)	24 ±3%	24 ±3%	24 ±3%
Current (mA/M)	200	400	600
CRI (Ra)	≥ 80	≥ 80	≥ 80
Lenght/Reel (M)	5	5	5
Beam	120°	120°	120°
Water-proof rating	IP65	IP65	IP65

Non-directional or directional light source: Non-directional (NDLS) Mains or non-mains light source: Non-mains (NMLS) Dimmable: Only with specific LED drivers PVC 80°C 20AWG lenght 36cm (double ended) Cables type: Pcb material: **COPPER** 3M 9080 Tape type: **F/E** (EU 2019/2015) * Energy rating: Protection against electric shock: Class III Version: Integral Safety isolating: See electronic controlgear Lumen maintenance factor: 96% Survival factor: 100% Nominal lifetime LM-80: L70 B50 >54000 h Photobiological Safety (Blue light hazard) according to IEC TR 627778: Risk Exempt (RG0 group)

^{*}Energy class is calculated according to Spectrum test measurements



LED STRIPS - LED 2835 - High Efficiency - IP65 - H Serie

Lumens per meter

Color Temperature	A41H24070Axx	A41H24140Axx	A41H24210Axx
2700K	580 lm	1130 lm	1610 lm
3000K	610 lm	1140 lm	1710 lm
4000K	670 lm	1280 lm	1860 lm
5000K	//	1240 lm	//
6000K	670 lm	1290 lm	1810 lm

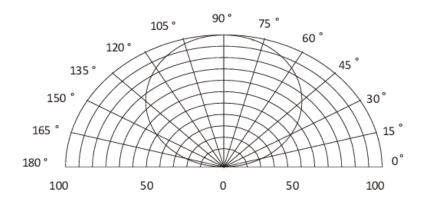
[•] Due to tolerances of the production process and the electrical components, values for light output and electrical power can vary up to 10%.

Efficacy

Color Temperature	A41H24070Axx	A41H24140Axx	A41H24210Axx
2700K	121 lmW	118 lmW	112 lmW
3000K	127 lmW	119 lmW	119 lmW
4000K	140 lmW	133 lmW	129 lmW
5000K	//	129 lmW	//
6000K	140 lmW	134 lmW	126 lmW

[•] Note: "xx"="27"(2700K)/"30"(3000K)/"40"(4000K)/ "50"(5000K)/"60"(6000K)

Light distribution



Relative luminous intensity lv %

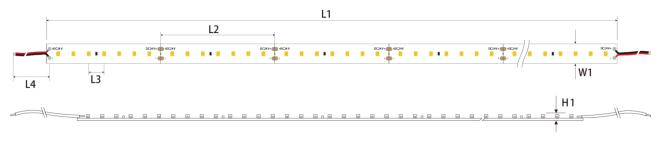


LED STRIPS – LED 2835 – High Efficiency – IP65 – H Serie

Working conditions

Working Temperature (°C)	-20 ÷ 50	
Storage Temperature (°C)	-30 ÷ 80	
Voltage Range (Vdc)	23 ÷ 25	
Reverse Voltage (Vdc)	25	
Reference temperature (Tc)	80° C	

Dimensions



Dimensions	A41H24070Axx	A41H24140Axx	A41H24210Axx	Tolerance
L1(mm)	5004	5004	5004	± 10
L2(mm)	100 (7 LED)	50 (7 LED)	33.3 (7 LED)	± 1
L3(mm)	14.3	7.1	4.8	± 0.2
L4(mm)	360	360	360	± 5
W1(mm)	8	8	10	± 0.1
H1(mm)	2.8	2.8	3.0	± 0.1

Weight/5m reel

A41H24070Axx	175 gr.
A41H24140Axx	190 gr.
A41H24210Axx	230 gr.



Energy labelling (EU 2019/2015) and Ecodesign (EU 2019/2020) regulations

Part Number	N° EPREL	EU 2019/2015 Energy rating	EU 2019/2020 Compliance
A41H24070A27 – 2700K	938418	E	COMPLIANT
A41H24070A30 – 3000K	842259	E	COMPLIANT
A41H24070A40 – 4000K	938439	E	COMPLIANT
A41H24070A60 – 2700K	938455	E	COMPLIANT
A41H24140A27 – 2700K	842540	F	COMPLIANT
A41H24140A30 – 3000K	842544	F	COMPLIANT
A41H24140A40 – 4000K	842550	E	COMPLIANT
A41H24140A50 – 5000K	985565	E	COMPLIANT
A41H24140A60 – 2700K	938498	E	COMPLIANT
A41H24210A27 – 2700K	893728	F	COMPLIANT
A41H24210A30 – 3000K	893772	F	COMPLIANT
A41H24210A40 – 4000K	893791	E	COMPLIANT
A41H24210A60 – 6000K	938417	E	COMPLIANT

The scan of the QR Code on the energy label of the product refers directly to the description of the model in the EPREL (EU Product Database for Energy Labelling) database, where it is possible to download the energy labels and the information sheet of the product.

In alternative, it is possible to access the database using the model registration number (EPREL ID), which you can obtain from the product supplier.

Just insert in the browser the link https://eprel.ec.europa.eu/screen/product/lightsources/ and add the EPREL ID after the last slash.

Safety warning

- Install in accordance with national standards and local electrical codes.
- This product must be installed and maintained by a qualified electrician.
- Only install it with Class 2 DC constant voltage driver, do not use this product if it does not comply with Class 2 standard.
- The power of drive must meet the output of the rated power, and do not exceed the specified output power.
- Use a cable with rated temperature at least 80 ° C and be certified for external connection of the electrical equipment.
- Improper electrical installation may cause the cable to overheat and cause a fire. Please use a suitable cable between the driver, the lamp, and the controller. When selecting a wire, the voltage and current must meet the rated values.
- The LED module itself and all its components must not be mechanically stressed.



LED STRIPS – LED 2835 – High Efficiency – IP65 – H Serie

- Assembly must not damage or destroy conducting paths on the circuit board.
- To avoid mechanical damage, the LED modules should be mounted securely to the intended substrate. Heavy vibration should be avoided.
- Installation of LED modules (with power supplies) needs to be made with regard to all applicable electrical and safety standards. Only qualified personnel should be allowed to perform installations.
- Observe correct polarity! Incorrect polarity will lead to no light emission and may cause damage of the LED module.
- Parallel connection is highly recommended as safe electrical operation mode. Serial connection is not recommended. Unbalanced voltage drop can cause hazardous overload and damage the LED module.
- When mounting on metallic or otherwise conductive surfaces, there needs to be an electrical isolation at soldering points between module and the mounting surface.
- Pay attention to ESD steps when mounting the module.
- Please ensure that the power supply is of adequate power to operate the total load.
- Damage by corrosion will not be honored as a materials defect claim. It is the user's responsibility to provide suitable protection against corrosive agents such as moisture and condensation and other harmful elements.
- For applications involving exposure to humidity and dust the module must be protected by a fixture or housing with a suitable protection class.
- This product is not resistant to vulcanization, LED vulcanization damage will not be compensated. It is the responsibility of the user to provide appropriate protection against harmful sulphide components.